
# UPCU 650 Industrial Range Powered by Cummins





## **General Performance Data**

Engino	Brand	Cummins
Engine	Model	KTA19G8
Control module		Deep Sea 6020
Starting voltage	V	24
Frequency	Hz	50
Number of phases		3

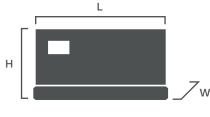
		Prime	Standby
Power kVA		600	650
Power kW		480	520
Rated speed	r.p.m	1500	
Standard voltage	V	400	230
Available voltages	V	380/220	415/240
Power factor	Cos Phi	0.	.8

# **Open**



Difficusion		
Length (L)	mm	3310
Height (H)	mm	2231
Width (W)	mm	1375
Weight	Kg	3860
Fuel Tank	L	1000

## **Silent**



	Dimension		
	Length (L)	mm	4912
	Height (H)	mm	2465
	Width (W)	mm	1650
,	Weight	Kg	5520
	Fuel Tank	L	930

# **Fuel Consumption**

Rated Output	g/KW.h	L/h
100% Standby	0000	144
100% Prime	0000	TBD
75% Prime	0000	TBD
50% Prime	0000	TBD
25% Prime	0000	0000

## **Standards Followed**

ISO9001	ISO14001	
ISO8528	ISO12100	
ISO13849	EN12601	
GB12786	GB/T2820	
IEC60034	IEC60204	
CE	RETIE	



# UPCU 650 Industrial Range Powered by Cummins

# **General Engine Data**

Engine brand		Cummins
Engine ref.		KTA19G8
Engine type		4-stroke diesel
Governor type		Electronic
Injection		Direct
Aspiration	Turbocharged ar	nd Aftercooled
Number of cylinders	and arrangement	6- L
Bore and stroke	mm	159 X 159

Displacement L	18.9
Cooling system	Water - cooled
Lube oil consumption with full load	0.5%-1% of fuel consumption
Compression ratio	13.91
Engine oil capacity L	50
Total coolant capacity L	30+
Air filter Type	Dry

Diesel engine

4-stroke cycle

Water-cooled

12V electrical system

Water separator filter

Dry air filter

Radiator with pusher fan

Electronic governor

Hot parts protection

Moving parts protection

#### **Optionals**

Water jacked heater Radiator water level sensor

Oil heater

Heavy duty air filter



# **Alternator Specifications**

Number of phase	3
Power factor	0.8
Poles	4
Winding Connections (standard)	Star-serie
Insulation	H class
Enclosure (according IEC-34-5)	IP23

Excitation system	Self-excited, brushless
Voltage regulator	CumminsAVR (Electronic)
No. of bearings	Single bearing
Coupling system	Flexible disc
Coating type	Standard (Vacuum impregnation)

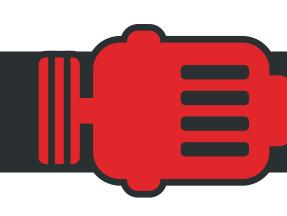
#### **Optionals**

Self-excited and self-regulated

IP23 protection

H class insulation

Alternator pre-heater Winding temp. measuring instrument PMG / AREP / MAUX







# UPCU 650 Industrial Range Powered by Cummins

## **Application Data**

Fuel system		Open	Silent
Fuel oil specifications			Diesel
Standard fuel tank capacity	L	1000	930

Exhaust system		
Maximum exhaust temperature	°C	571
Exhaust gas flow	L/s	1975
Maximum allowed back pressure	kPa	10

Air system		
Intake air flow	L/s	772
Cooling air flow	m³/s	TBD

Starting system		
Starting power	kW	8.5
Recommended battery	Ah	120
Number of batteries		2
Auxiliary voltage	Vdc	24

### **Genset version**

Steel chasis High mechanical strength

Emergency stop button Epoxy polyester powder coating

Anti-vibration shock absorbers Fuel tank drain plug

Chassis with integrated fuel tank Steel residential silencer - 20dbA attenuation

Fuel level gauge Battery charger **Optionals** 

Trailer type





Three phase





Diesel



Stackable canopy

#### **Power definition**

Prime Power is available for an unlimited number of annual operating hours in variable load applications, in accordance with ISO 8528-1.

The standby power rating is applicable for supplying emergency power in variable load applications in accordance with ISO 8528-1. Overload is not allowed.

### Standard reference conditions

Ambient conditions of reference according to ISO 8528-1:2018 normative: 1000 mbar, 25°C, 30% relative humidity.

Weights and dimensions based on standard products. Illustrations may include optional equipment. Technical data described in this catalogue correspond to the available information at the moment of printing.



# UPCU 650 | Industrial Range Powered by Cummins

eatures of the control panel	Basic Model (Standard)	Advanced Model (Optional)
Voltage between phases	0	0
Voltage between neutral and phase	0	0
Current intensities	0	0
Frequency	0	o
Apparent power (kVA)	0	o
Active power (kW)	0	0
Reactive power (kVAr)	0	0
Power factor	0	0
Voltage between phases	0	o
Emergency stop	0	o
Binary inputs	6/6	7/7
Analog inputs	3	3
2x10A Current outputs	0	-
I/O Configuration	0/0	0/0
D+ Function	0	o
Speed sensor	0	0
Amf/Mrs	0/0	0/0
GCB/MCB	0/0	o/o
3ph voltage measurement Gen./Mains	0/0	0/0
3ph current measurement	0	o
kW/kWh/kVA	0	0
Engine reading	0	o
Engine protection	0	0
Alternator protection	0	0
Earth current protection	-	*
History file	150	350
RTC/Battery	o/-	0/0
PLC	-	-
4G	*	-
Airgate	-	*
ECU CAN	0	o
MODBUS	*	*
MODBUSIP	*	*
SNMP	-	*
SNMP TRAPS	-	-
RS232	*	*
RS485	*	*
GSM/GPRS modem	*	*
Remote screen	*	*
Software for PC	*	*

Standard: o

Optional: x



Not Available: -